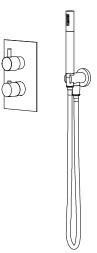


100.7050 | Two Output Shower W/ Rain Head & Hand Held





COMPONENTS

• HS1012SA - 16" Shower Arm

• HS1002A - 8" Shower Head

• 100.4420T - Shower Trim • TVH.4420 - Shower Valve

• HS1004H - Hand Held

• HS8008 - Wall Elbow w/ Holder

• SP.150EM - 1.5m Hose

SHOWER VALVE:

- Thermostatic shower valve
- · Valve includes service stops
- Turn bottom handle to set temp.
- Top handle controls water diversion
- No shared ports

SHOWER HEAD:

- Solid brass construction
- 1.8 GPM flow rate

HAND HELD:

- Solid Brass construction
- 1.8 GPM flow rate
- 1/2" female NPT connection
- · With back flow prevention check valve

STANDARDS:

• ASME A112.18.1 / CSA B125.1

See individual component specification sheets on following pages for further details.

Legislation Compliance





HS1012SA | Round Shower Arm - 400mm - 16"



SPECIFICATIONS:

- Solid Brass Shower Arm
- With Sliding Flange

FAST SHIP FINISHES:

• Chrome - HS1012SACP / Brushed Nickel - HS1012SABN

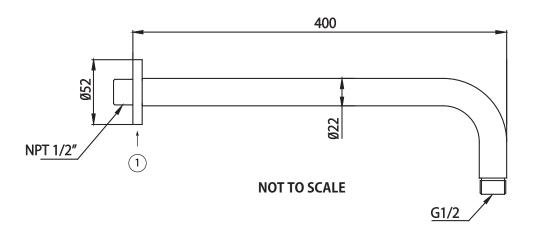
Legislation Compliance



ZeroDrip Technology



Technical Diagram

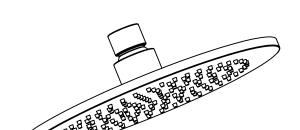


Part Number Guide:

1 Flange - HS1002SA-1253CP - Chrome HS1002SA-1253BN - Brushed Nickel



HS1002A | 8" Brass Shower Head



SPECIFICATIONS:

- Solid Brass Shower Head
- Scrub rubber nozzles to easily clean water sediment
- 1.8 GPM Flow Rate

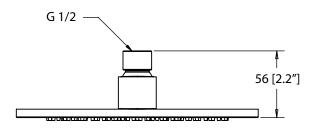
Legislation Compliance



ZeroDrip Technology



Technical Diagram



MATCHING SHOWER ARMS:

1) HS1012SA (16" Wall Mount Shower Arm)

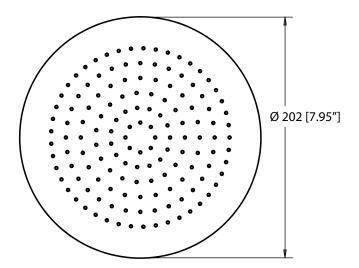


2) HS1002SA (12" Wall Mount Shower Arm)



3) 100.12CSA (10" Ceiling Mount Shower Arm)

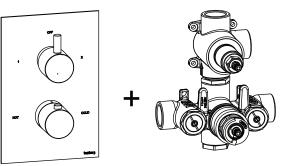






100.4420 | 3/4" Thermostatic Valve With 2-Way Diverter & Integrated Volume Control & Trim SPECIFICATIONS:





Valve [TVH.4420]

- Turn bottom handle to control temperature.
- Turn top handle to divert water & control volume
- Includes Thermostatic valve (TVH.4420) w/ service stops
- Thermostatic Valve Flow Rate 13.0 GPM @ 60 PSI
- Extension Available TVH.4101E**

FINISHES:

• Chrome - 100.4420CP, Brushed Nickel - 100.4420BN



CALGreen Compliant



ZeroDrip Technology



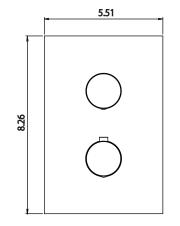


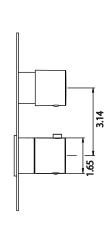
See Spec Sheet For TVH.4420 For Detailed Information On Valve.

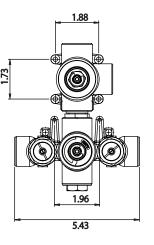
Technical Diagram

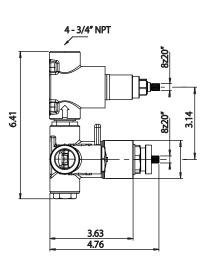
Trim

[100.4420T**]

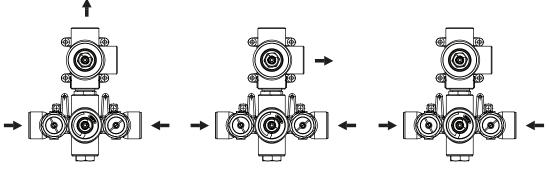








Water Diversion Diagram



Diverter Position = 1

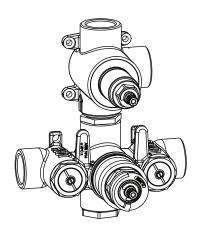
Diverter Position = 2

Diverter Position = off



TVH.4420 | 3/4" Thermostatic Valve With 2-Way Diverter & Integrated Volume Control Page 1 of 2





SPECIFICATIONS:

- Turn bottom knob to control temperature.
- Turn top knob to control water flow.
- Thermostatic Valve Flow Rate 13.0 GPM @ 60 PSI

STANDARDS:

• ASME A112.18.1 / CSA B125.1



A separate volume control is **not** needed to turn water supply off. Volume control functionality is integrated within this valve.

CALGreen Compliant

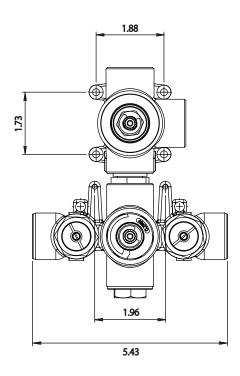


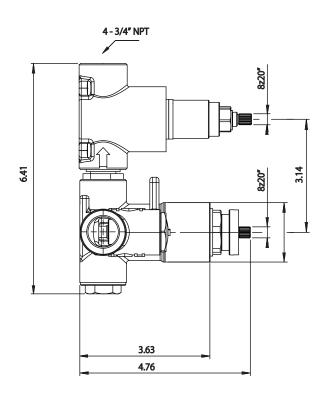
Legislation Compliance



ZeroDrip Technology







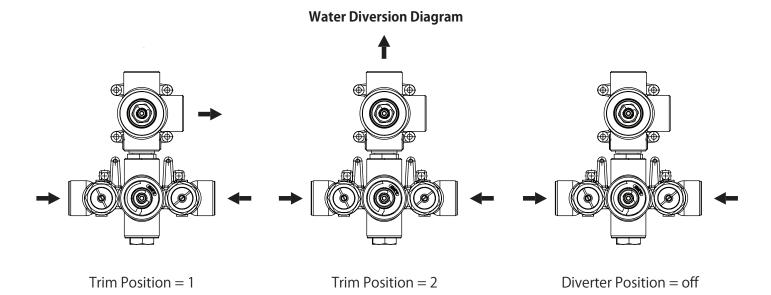




Universal Fixtures ™

TVH.4420 | 3/4" Thermostatic Valve With 2-Way Diverter & Integrated Volume Control Page 2 of 2







HS1004H | Solid Brass Hand Shower



SPECIFICATIONS:

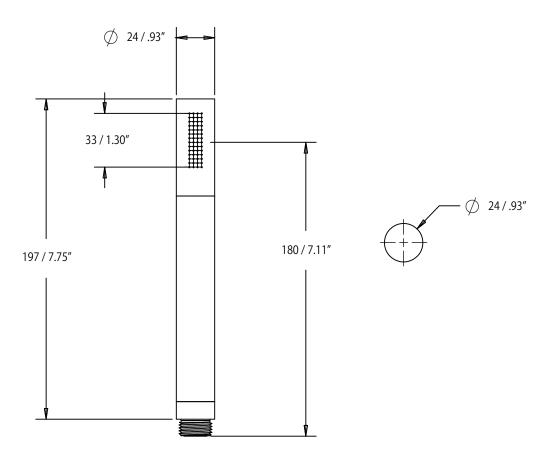
- Solid Brass Construction
- 1.8 GPM Flow Rate
- With back flow prevention check valve

Legislation Compliance



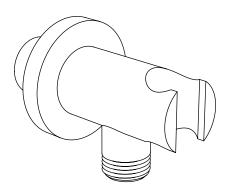
ZeroDrip Technology







HS8008 | Wall Elbow With Holder Combo



SPECIFICATIONS:

- Solid Brass construction
- Includes check valve with back flow prevention.

FAST SHIP FINISHES:

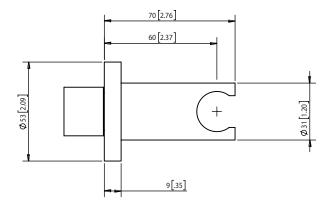
• Chrome - HS8008CP / Brushed Nickel - HS8008BN

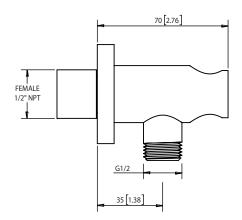
Legislation Compliance

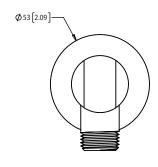


ZeroDrip Technology





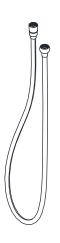








SP.150EM | Easy Maneuver Hose



SPECIFICATIONS:

- Stainless steel construction
- G-1/2" connection
- 1.5m length

Legislation Compliance



ZeroDrip Technology



